

FP605

INDUSTRIAL FAN AND PUMP DRIVE



EXCEEDING YOUR ENERGY EXPECTATIONS

Yaskawa has produced millions of drives to operate motors, meet exact system demands and reliably save energy. Yaskawa drives supply fresh air and water to countless people all over the world.

At Yaskawa, we strive to provide quality products and service that exceed the expectations of our customers. The FP605 is an easy to install and configure industrial fan and pump drive that is designed for countless

applications, including centrifugal compressors, fans, pumps, and process control in industries such as material handling, food and beverage, chemical, rubber and plastics, textile and printing.

FP605 is a versatile drive that saves time and resources on installation and programming, while maximizing efficiency for peak energy savings and the return on your investment.



SIMPLE TO USE

YASKAWA QUALITY



Industry Leading Quality and Reliability

W. EDWARDS DEMING PRIZE

Yaskawa Electric Corporation, the parent company of Yaskawa America, is the proud recipient of the W. Edward Deming Prize. We remain the only company in the world, in our industry, to have earned this high distinction.



IMPORTANCE

Yaskawa has taken the intensive steps necessary to incorporate a standard of quality into its world class manufacturing facilities that cannot be found anywhere else. It proves you can trust us to deliver products that will perform, people that will respond and the results you need from your automation systems.



Variable Frequency Drives Reduce Energy Use

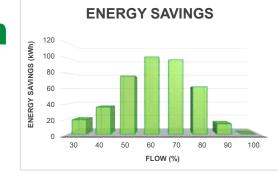
A typical fan or pump running at 50% speed will use less than 20% of the energy of a system using mechanical control methods.

The primary reason drives reduce energy and improve system efficiency is due to the elimination of throttling, which has been the traditional method of mechanically adjusting air or water flow in a system.

RETURN OF INVESTMENT < 4 MONTHS

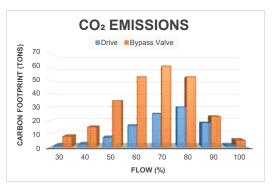


\$40K Saved Annually



150 ton

Annual Carbon
Footprint
Reduction



20%

USING A DRIVE TO REDUCE FAN OR PUMP SPEED TO 50% IN LOW DEMAND SITUATIONS WILL USE ONLY 20% OF THE ENERGY OF FULL SPEED OPERATION

50%

DRIVES CAN REDUCE CARBON FOOTPRINT BY OVER 50% BY ALLOWING THE DRIVE TO OPERATE PER DEMAND

DRIVES CAN REDUCE ENERGY COSTS UP TO 60%.

100%

YASKAWA WILL COMMIT 100% TO PROVIDING YOU THE BEST QUALITY, SERVICE AND TRAINING POSSIBLE

Calculations are based on a 100 HP single motor pump system comparing the energy savings of a drive versus a bypass valve controlled system using Yaskawa's Industrial Energy Savings Predictor software. The motor is operating on a pump curve for a variable torque controlled load and the local utility charge is \$0.10 per kWh.

 $\mathbf{2}$

FP605 AC DRIVE

EASY, POWERFUL & RELIABLE



Offering world class Yaskawa quality, along with easy installation and high flexibility, the FP605 delivers a highly efficient and sustainable solution for your pump and fan motor control needs.



IP20/UL TYPE 1

- 240 VAC: 3 to 150 HP
- 480 VAC: 3 to 600 HP



IP55/UL TYPE 12 WITH SWITCH

- **240 VAC**: 3 to 40 HP
- **480 VAC**: 3 to 75 HP



IP55/UL TYPE 12

- **240 VAC**: 3 to 40 HP
- 480 VAC: 3 to 100 HP

EASY

MAKING IT EASY

Keyhole mounting and euro style terminals make for a fast and easy installation.

- Intuitive, easy-to-read keypad eliminates the need for manuals.
- Embedded Functional Safety minimizes system down-time.

MAKING IT FLEXIBLE

SUSTAINABLE

WORLD CLASS DESIGN

Every FP605 will run a motor before leaving our production floor!

No other manufacturer puts its products through as many tests, or as arduous a testing process, as Yaskawa. All printed circuit boards are functionally tested while under power. All Yaskawa products are 100% tested under full current. Yaskawa conducts its own product qualification testing in its ISO-certified test lab. Products are tested not only under normal spec conditions, but also for the following:

- Extreme temperature/humidity
- Vibration
- Package drop
- Input voltage tolerance
- Noise immunity
- Electrical insulation stress
- Under/over voltage protection

- Momentary power loss
- Output short circuit protection
- Overload protection
- Ground fault protection
- Washdown test
- Input/output phase loss test
- Power on/off and start-up iterations

 Standalone option to suit your needs, including IP20/Protected chassis, IP20/UL Type 1, and IP55/UL Type 12.

Connects to your favorite network seamlessly and easily, including EherNet/IP, PROFINET, and Modbus TCP/IP.

- Embedded reactors on every model provides instant harmonic mitigation that's friendly to your power system and surrounding equipment. Most FP605 models have a 5% split DC link choke, providing more harmonic reduction than a typical 3% DC reactor.
- Conformal coated boards protect the drive from the application environment, extending product lifetime.
- Manufactured with eco-friendly materials.

MAKING THE COMPLICATED SIMPLE

The FP605 keypad has all the features you need, intuitively, at your fingertips. Its simplicity is what makes it easy to commission.

CHOICE OF PROTECTION RATINGS

The FP605 comes standard from the factory with a choice of IP20/UL Type 1, IP55/UL Type 12, and IP20/Protected Chassis. Up to 60°C ambient temperature operation with derating for IP20/UL Type 1 and IP20/Protected Chassis. Up to 50°C ambient temperature operation with derating for IP55/UL Type 12.

SIDE-BY-SIDE

The FP605 is designed with a narrow footprint and most models can be mounted side-by-side with bottom entry wiring to maximize cabinet or wall space.

PANEL MOUNTING

When mounted in a separate enclosure, heat management can be accomplished by removing detachable top and bottom covers on the drive or by "back side" mounting the standard drive with the heatsink external to a UL Type 1 or UL Type 12 enclosure.



IP55/UL Type 12
with Switch

FLEXIBLE MOTOR CONTROL

- Induction and permanent magnet motors
- Synchronous reluctance (SynRM) motors
- 400 Hz output frequency

ENHANCED PUMP CONTROL

The FP605 includes easy to set up intelligent pump control capable of advanced self-guided operation.

Feature include:

- Easy sleep / wakeup PID setup
- No flow / deadhead protection
- Submersible motor thrust bearing control
- Automatic system restart
- Sleep boost
- Low and high pressure feedback detection
- · Power loss utility start delay timer
- Loss of prime (LOP) / pump dry-run protection
- Pre-charge control (controlled pipe fill)
- Optional dual transducer feedback for redundancy

FASTEST

TO COMMISSION

· Impeller de-scaling / de-ragging control

Pump Status:

- · System pressure setpoint
- Control operation status
- Pump motor output frequency
- Transducer feedback
- Drive status monitors
- · Drive lifetime monitors



BLUETOOTH®

Use the DriveWizard Mobile app to manage FP605 drives with optional Bluetooth keypad connectivity.

Copy Function -

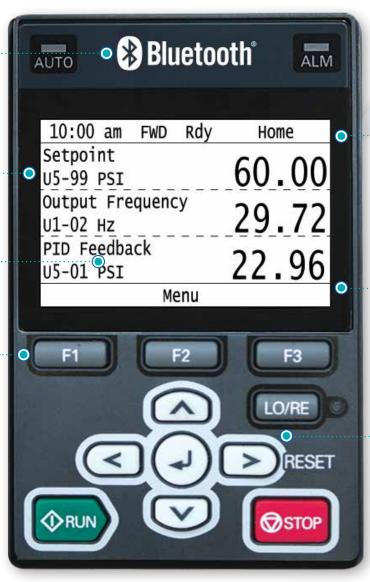
Up to four sets of parameters can be stored and easily copied to additional drives..

High-Contrast Display

Contrast control offers clear and readable full-text descriptions..

Automatic Backup Function

Saves the drive's current parameter setting automatically. No user interaction required. After an incident, settings can be easily retrieved from the keypad.





···· Micro SD Slot

MicroSD storage for data logging of up to ten user-customizable drive monitors...

···Real-Time Clock

Real-time clock for time and date stamp of fault information..

· Advanced Keypad Navigation

Shortcuts, scrolling and function keys offer faster navigation.

Bluetooth® and the Bluetooth logo are registered trademarks of Bluetooth SIG, Inc. USA.



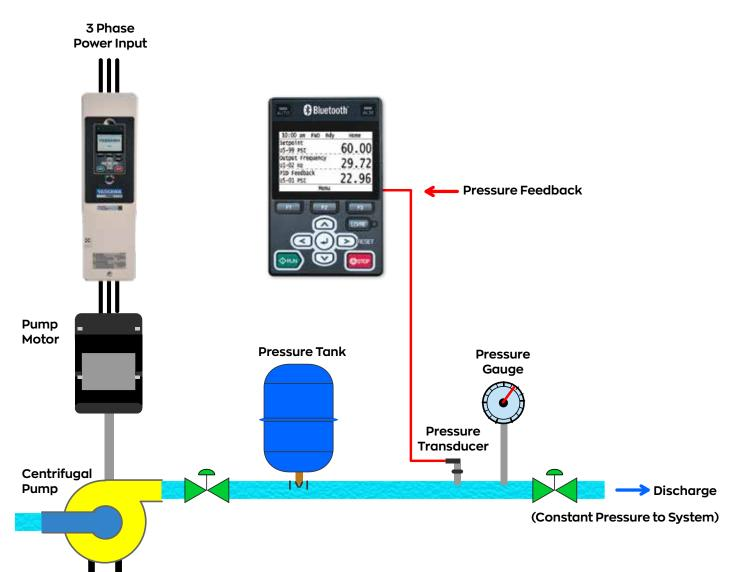
NO POWER? NO PROBLEM!

The FP605 can be programmed without any power supply connected, even while the drive is still in the box. Simply plug into one of your PC's USB ports or any USB On-the-Go device (Android smartphone or tablet), start programming and enjoy the ease of commissioning.

ADVANCED PUMP FEATURES

The FP605's advanced pump features allows for fast and easy setup to get you saving energy right away. The drive is programmed using pump terminology to ensure fast and easy set up. Pump protection features ensure maximum drive and pump life.

PUMP SYSTEM



SLEEP MODE MINIMUM FLOW PROTECTION

Protects and shuts down the pump at low speeds or in low flow conditions.

NO FLOW / DEADHEAD PROTECTION

Detects changes in pressure and flow when the system has been closed off via mechanical valves or restrictions. If a system is not protected from this condition, the water within the pump can vaporize, building up excessive heat that can damage the pump and the discharge piping.

SUBMERSIBLE MOTOR THRUST BEARING CONTROL

Protects the bearings of submersible pump motors by ensuring proper start-up speeds and times.

AUTOMATIC SYSTEM RESTART

Programmable timers allow FP605 drives to automatically restart the system in Auto Mode for faults relating to brown outs, loss of power and pump specific faults.

LOSS OF PRIME / PUMP DRY-RUN PROTECTION

Loss of prime protection is a feature protecting the pump and motor from damage caused by running the pump without water. If a pump were to lose prime and continue to operate without water moving through the pump, the pump would heat up, which would eventually damage the pump seal, motor, pipe manifold and related components.

LOW- AND HIGH-PRESSURE FEEDBACK DETECTION

FP605 drives continuously monitor the system feedback device to provide a warning alarm or fault based on the programmed level.

POWER LOSS UTILITY START DELAY TIMER

Used in conjunction with Automatic Restart, a programmable timer will delay starting to allow for multiple pumps to sequence start on loss of power. This function ensures that the power system is not stressed when utility power has returned and the pump system is automatically restarted.

SLEEP BOOST

Intended for use with a pressure tank, the FP605 drive boosts the set pressure prior to shutdown, extending the pump's sleep time, reducing cycling and saving energy.

PRE-CHARGE CONTROL (CONTROLLED PIPE FILL)

This programmable feature eliminates water hammer and extends system life by gradually filling a pipeline before normal full pressure and flow operation. Pump motor speed can be controlled with a system timer, level or pressure control device to indicate when normal operation may begin.

SECONDARY TRANSDUCER BACKUP

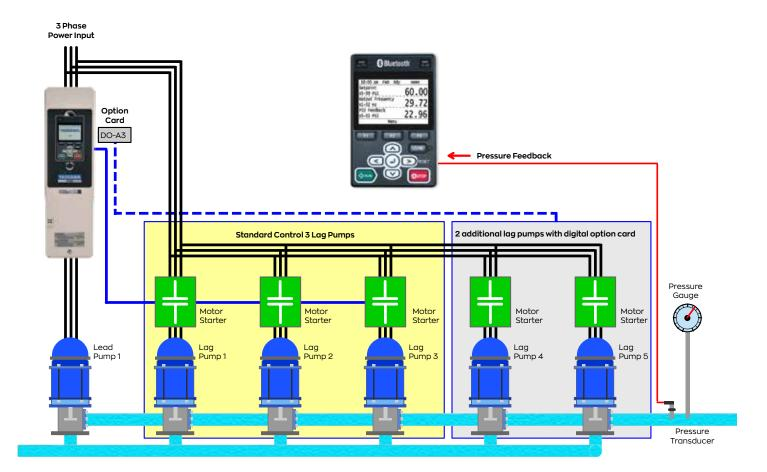
This option used in drive only pump control allows for a secondary backup transducer to be automatically used if the main transducer has failed. The keypad text message will alert what feedback transducer is being used.



CONSTANT SPEED LAG PUMP MULTIPLEXING

Optimize efficiency and control without the need for a drive on every pump. FP605's contactor-based multiplexing brings on backup pumps as demand increases. The FP605 maintains speed control of the primary pump to meet the exact demand, which maximizes efficiency and minimizes cost.

MULTIPLEXING PUMP SYSTEM



BENEFITS OF MULTIPLEXING

- Automatically starts and stops up to five lag pumps based on the system demand, and will automatically stage and de-stage the booster pumps.
- · Alternation of lag pumps to provide even wear.
- · Allows a single lag pump to be selected during Pre-Charge (Pipe Fill) to reduce fill rate time.
- · For large water consumers, acre-feet can be selected for water accumulation units.
- When the discharge pressure exceeds a high level setting, all running lag pumps will be quickly de-staged to prevent unsafe high pressure conditions.
- When using Pre-Charge, Lag Pump Staging and De-Staging functions, the drive's keypad will provide a message of time remaining before pre-charge is finished and/or time remaining before lag pumps are to stage and de-stage..

SPEED REDUCTION "GO TO SPEED" AFTER LAG PUMP STAGING

Automatically sets the lead drive to operate at a lower fixed speed for a specified amount of time whenever a lag pump is staged on. This dampens the shock loading of a lag pump starting across the line to the system.

SETPOINT BOOST AFTER DE-STAGING

Automatically boosts the auto setpoint pressure to a new specified incremental amount for a programmable time whenever a pump is de-staged. This allows the lead drive to accelerate more quickly to lessen the pressure drop on the system of a lag pump that is being de-staged.

HARD CURRENT LIMIT

As the pump impeller wears over time, it changes the efficiency of the pump. In order to maintain a constant pressure or flow, the pump speed will increase, resulting in greater motor current. This can cause the drive to trip on nuisance motor overload. A hard current limit may be set to automatically limit speed to protect the drive and motor, while maintaining operation.

BACK SPIN TIMER

After "Stop" command, the drive's Run Delay at Stop function will not allow restart until the timer expires, allowing the water column to flow back down the well.



EFFORTLESS

NETWORK INTEGRATION


Connect to your network in less than 60 seconds. FP605 drives support all the major industrial communications and connection topologies (ring, star, line, etc.) to adapt to various factory automation networks. Reduce wiring when connecting to an upper level controller or PLC through available built-in protocols or dedicated communication options.

CONFIGURATIONS





COST EFFECTIVE INTEGRATION



EMBEDDED +24 VDC INPUT ACCESS

Network communication can be maintained during loss of main input power utilizing the +24 VDC input. An external +24 VDC supply also allows you the ability to program the drive without main power.



DeviceNet EtherNet/IP

CANODEA

Modbus





MOTOR FLEXIBILITY

The FP605 precisely controls induction, permanent magnet, and synchronous reluctance motors providing versatility to run a variety of applications with just one drive.

Motor Control Capability



ONE DRIVE FOR VARIOUS APPLICATIONS

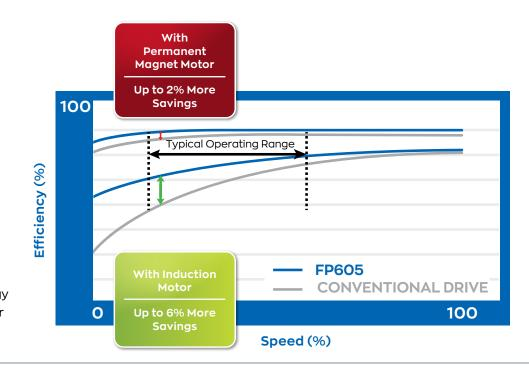
400 Hz output frequency

ENERGY SAVINGS

 Automatic energy efficiency optimizer with FP605 energy saving functions

AUTOMATIC ENERGY EFFICIENCY OPTIMIZER

Energy usage is automatically optimized with the unique energy savings functions of the FP605. These functions minimize energy consumption through varying load and speed ranges, achieving power optimization for energy cost reduction. Maximize your energy usage by optimizing your motor torque per amp.



FP605 PRODUCT PORTFOLIO

A Solution for Every Need

RUGGED AND LONG-LASTING Yaskawa applies the latest proven technology and processes, to assure we provide products you can trust.

IP20/ULTYPE1



PRODUCT RANGE

- **240 VAC**: 3 to 150 HP
- 480 VAC: 3 to 600 HP

Note: 240 VAC models above 75 HP and 480 VAC models above 125 HP are IP20/Protected chassis and require a mounting kit to meet UL Type 1 standards

IP55/UL TYPE 12



PRODUCT RANGE

- 240 VAC:
 3 to 40 HP
- 480 VAC:
 3 to 100 HP

IP55 BACKSIDE (FLANGE)

PRODUCT RANGE

- 240 VAC: 3 to 60 HP
- 480 VAC: 3 to 125 HP



IP55/UL TYPE 12 WITH SWITCH




PRODUCT RANGE

- 240 VAC: 3 to 40 HP
- 480 VAC: 3 to 75 HP

TESTING AND CERTIFICATION

PRODUCT TESTING



All Yaskawa products undergo rigorous testing during the design phase to ensure long life and problem-free operation.

- Maximum Temperature
- Maximum Load
- Maximum Voltage and Hi-Pot
- Electromagnetic Compatibility
- All packages UL rated and built to UL 508A (industrial control panel) standards

PRODUCT CERTIFICATION

Designed to the most stringent electrothermal safety standards and certified with all major worldwide agencies.

EAC

- UL and CSA
- TUV RCM
- CE





OPTIMIZED MOUNTING

HEAT MANAGEMENT

FP605 standalone drives can be mounted without the need for an expensive additional enclosure or with an external heatsink to reduce package and cooling requirements.



IP20/UL Type 1 drive with UL Type 12 backside flange

SIDE-BY-SIDE MOUNTING

The FP605 can be mounted side-by-side with bottom entry wiring to reduce cabinet size.





 $\mathbf{4}$



SUSTAINABLE, CLEAN POWER CONVERSION

Whether your concern is efficiency, power quality, or non-hazardous material, Yaskawa products are here for the long haul and help contribute to a healthy and sustainable environment.



INTEGRATED HARMONIC REDUCTION

Each and every FP605 has a built-in reactor to help suppress harmonics and meet your IEEE 519 compliance requirements. Most FP605 models have a 5% split DC link choke, providing more harmonic reduction than a typical 3% DC reactor.

Designed for 10 years of maintenance-free operation, the FP605 is built tough to withstand harsh and demanding conditions.

WIDE AMBIENT TEMPERATURE RANGE

FP605 drives can be safely operated in ambient temperatures ranging from -10°C up to 60°C.

COATED CIRCUIT BOARD PROTECTION

Coated PCBs as standard protect the electronics from dust or humidity, while ensuring reliable operation even in harsh environments (IEC 60723-3-3, 3C2, 3S2).



RUGGED

ENVIRONMENTALLY FRIENDLY

Rest assured that Yaskawa complies with strict environmental standards relative to use of hazardous substances.

Products are certified to the RoHS 2 Directive (2011/65/EU), which permits very small levels of lead, mercury, cadmium and others substances...



SOFTWARE TOOLS

Whether you are monitoring, programming, estimating energy savings, or looking to meet harmonic standards, Yaskawa's FP605 has the tools to help get you going and stay going.

DRIVEWIZARD® INDUSTRIAL

- Manage your parameters online or offline
- · Create configurations offline, then later connect and download them to the FP605
- · Connect via USB, and interface with the FP605 even without main power
- Monitor using a dashboard of dynamic variables
- · Create reports for exporting and emailing



PARAMETER COMPATIBILITY

DriveWizard® makes it simple to transition from previous generation drives to the FP605.



DRIVEWIZARD® MOBILE WITH YASKAWA DRIVE CLOUD™









- DriveWizard® is a registered trademark of Yaskawa America, Inc.
- Bluetooth® is a registered trademark of Bluetooth SIG, Inc. USA.
- Google Play and the Google Play logo are trademarks of Google, LLC

Start-up, adjust, and monitor Yaskawa's latest AC drives with your smartphone or tablet.

Use DriveWizard Mobile to backup, store, and retrieve your drive settings locally or to your personal Yaskawa Drive Cloud account. DriveWizard Mobile is the mobile app version of Yaskawa's DriveWizard PC tool.

Connect your mobile device with an optional Yaskawa Bluetooth keypad for a wireless experience. Alternatively, connect via USB, and interface with the latest generation of Yaskawa AC drives, even without main power! The drive is equipped with a female Type B Mini-USB port. Use a USB-OTG cable with a matching smartphone connector.

DriveWizard Mobile is available from the App Store and Google Play.



- Apple and the Apple logo are trademarks of Apple, Inc. registered in multiple countries. The App Store is a service mark of Apple, Inc.
- IOS trademarks are used under the license of Cisco USA



ENERGY SAVINGS PREDICTOR

Predicts the amount of energy savings achievable when using Yaskawa drives instead of conventional control methods. The results can be viewed in graphical and text format with built-in functions to generate an energy prediction report, especially designed for consultants.

HARMONICS ESTIMATOR

Estimates total harmonic distortion when using Yaskawa drives and references IEEE 519 to determine if the defined system meets the required standard. The results can be viewed in graphical and text format with built-in functions to generate a harmonics estimation report especially designed for consultants.



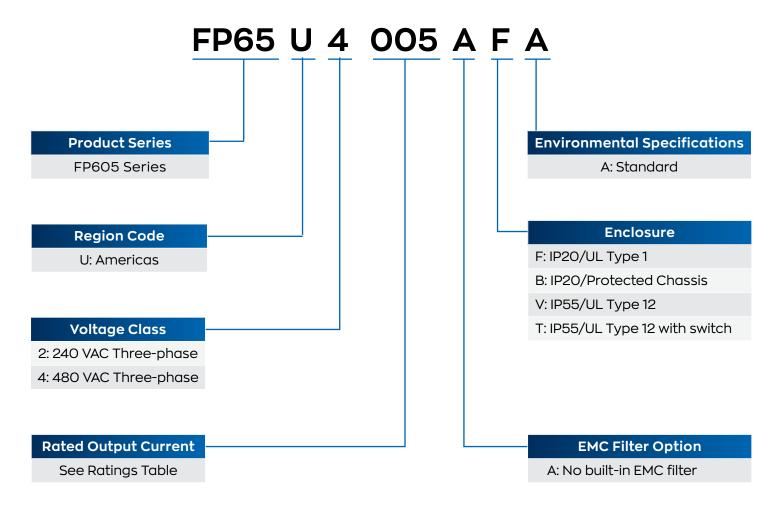


PROGRAMMING SIMULATORS

Provide a realistic simulation of the programming and operation of an FP605. All major functions of the drives are simulated by these PC tools with the addition of I/O, trending, diagnostic operations. The software has an integrated automatic update function that allows for updating the actual program - when connected to the internet.

FP605 AC DRIVE

Catalog Code Designation





Note: Optional Bluetooth keypad (JVOP-KPLCCO4MBB) ordered separately

Models and Ratings

IP20/UL TYPE 1 RATINGS

Power Output	240 V Models			480 V N	1odels	
Horsepower (HP)	Catalog Code FP65U □□□□□□□	Current (A)	Frame	Catalog Code FP65U □□□□□□□	Current (A)	Frame
3	2011AFA	10.6	1	4005AFA	4.8	1
5	2017AFA	16.7	1	4008AFA	7.6	1
7.5	2024AFA	24.2	2	4011AFA	11	1
10	2031AFA	30.8	2	4014AFA	14	1
15	2046AFA	46.2	3	4021AFA	21	2
20	2059AFA	59.4	3	4027AFA	27	2
25	2075AFA	74.8	4	4034AFA	34	2
30	2088AFA	88	4	4040AFA	40	3
40	2114AFA	114	4	4052AFA	52	3
50	2143AFA	143	6	4065AFA	65	3
60	2169AFA	169	6	4077AFA	77	4
75				4096AFA	96	4
100				4124AFA	124	4
125				4156AFA	156	6

Larger horsepower models available in a IP20/Protected chassis enclosure.

APPROXIMATE DIMENSIONS

Frame Size	Height	Width	Depth
1	14.1	4.9	8.6
2	17.6	4.9	9.2
3	20.1	7.9	9.3
4	21.3	10.0	10.4
6	30.5	12.3	15.7

Dimensions shown in inches.

Information on this page represents IP20/UL Type 1 enclosures. For other enclosure types and enclosure adaptors, please visit yaskawa.com.

FP605 AC DRIVE

Models and Ratings (cont.)

IP20/PROTECTED CHASSIS RATINGS

Power Output	240 V Models		480 V M	1odels		
Horsepower (HP)	Catalog Code FP65U □□□□□□□	Current (A)	Frame	Catalog Code FP65U	Current (A)	Frame
75	2211ABA	211	9			
100	2273ABA	273	9			
125	2343ABA	343	10			
150	2396ABA	396	10	4180ABA	180	9
200				4240ABA	240	9
250				4302ABA	302	9
300				4361ABA	361	10
350				4414ABA	414	10
400				4477ABA	477	11
450				4515ABA	515	11
500				4590ABA	590	11
600				4720ABA	720	11

APPROXIMATE DIMENSIONS

Frame Size	Height	Width	Depth
9	27.6	12.3	16.5
10	31.5	17.3	18.6
11	44.9	20.1	18.9

Dimensions shown in inches

Information on this page represents IP20/Protected Chassis enclosures. For other enclosure types and enclosure adaptors, please visit yaskawa.com.

IP55/UL TYPE 12 RATINGS

Power Output	240 V Models			480 V M	1odels	
Horsepower (HP)	Catalog Code FP65U □□□□□□□	Current (A)	Frame	Catalog Code FP65U	Current (A)	Frame
3	2011AVA / 2011ATA	10.6	1	4005AVA / 4005ATA	4.8	1
5	2017AVA / 2017ATA	16.7	1			
7.5	2024AVA / 2024ATA	24.2	2	4011AVA / 4011ATA	11	1
10	2031AVA / 2031ATA	30.8	2	4014AVA / 4014ATA	14	1
15	2046AVA / 2046ATA	46.2	3	4021AVA / 4021ATA	21	2
20	2059AVA / 2059ATA	59.4	3	4027AVA / 4027ATA	27	2
25	2075AVA / 2075ATA	74.8	4	4034AVA / 4034ATA	34	2
30	2088AVA / 2088ATA	88	4	4040AVA / 4040ATA	40	3
40	2114AVA / 2114ATA	114	4	4052AVA / 4052ATA	52	3
50				4065AVA / 4065ATA	65	3
60				4077AVA / 4077ATA	77	4
75				4096AVA / 4096ATA	96	4
100				4124AVA	124	4

The catalog code for IP55/UL Type 12 drives ends in AVA, while the catalog code for IP55/UL Type 12 with switch drives ends in ATA.

APPROXIMATE DIMENSIONS

Enclosure Option V (without switch)					
Frame Size	Height	Width	Depth		
1	14.1	4.9	9.0		
2	17.6	4.9	9.6		
3	20.1	7.9	9.7		
4	21.3	10.0	10.7		

Enclosure Option T (with switch)					
Frame Size	Height	Width	Depth		
1	20.4	4.9	9.0		
2	24.5	4.9	9.6		
3	28.9	7.9	9.7		
4	37.4	10.0	10.7		

Dimensions shown in inches

Information on this page represents IP55/UL Type 12 enclosures. For other enclosure types and enclosure adaptors, please visit yaskawa.com.



To view the FP605 drive connection diagram, please visit https://www.yaskawa.com/fp605_ds

SPECIFICATIONS

Item	Specifications				
Input Voltage	Three-phase 200 to 240 VAC, 380 to 480 VAC, +10%/-15%, 50/60 Hz +/-5%				
	-10 to +50°C (IP20/Protected Chassis)				
Ambient Operating Temperature	-10 to +40°C (IP20/Type 1)				
	Up to +60°C (with derate)				
Ambient Storage	-20°C to +70°C (-4°F to 158°F)				
Overload Capacity	110% for 60 sec., 140% for 2 sec., 175% instantaneous				
Output Frequency	0 to 400 Hz				
	Open Loop V/f				
Control Methods	Open Loop Vector (PM motors only)				
	EZ Open Loop Vector				
	Induction				
Motor Types	Permanent Magnet				
	Synchronous Reluctance				
	1,000 meters altitude, up to 4,000 meters with derating				
Environmental	Class 3C2 and 3S2 operation for IP20/Type 1 & IP20/Protected Chassis				
	95% humidity, non-condensing				
Harmonics	5% split choke built in both positive and negative DC bus leg as standard				
Harmonics	(3% DC link on positive BUS for IP20/Protective Chassis designs)				
	IP20/Type 1				
Protective Design Types	IP55/Type 12				
	IP20/Protected Chassis				
Global Certifications	UL, CUL, CE, RoHS 2, WEEE, TUV SUD				
Functional Safety	Safe Torque Off, SIL3 according to IEC 62061, PLe according to ISO 13849-1				
Interface	LCD keypad and Status Ring, Bluetooth® is optional				
	(8) multi-function digital inputs (24Vdc)				
	(3) multi-function analog inputs (0 +/- 10 VDC, 4-20 mA)				
	(1) multi-function pulse inputs				
Standard I/O	(2) Safe Torque Off inputs				
	(2) fault relay output (form C)				
	(2) multi-function relay outputs (form A)				
	(2) multi-function analog output (0 +/- 10 VDC, 4-20mA)				
24 VDC Power	External supply input to maintain communications without main power				
24 VDC FOWEI	150 mA output for customer use				
	(3) Analog Inputs -10 to +10V, 13 bit plus sign, 4 to 20mA				
I/O Expansion	(16) Digital Inputs				
1/ O Expunsion	(2) Analog Outputs (-10 to +10V, 11 bit magnitude)				
	(8) Digital Outputs (6 transistor, 2 relay)				
Network Communication	Standard: Modbus RTU, RS-485, 115 kbps				
Network Communication	Optional: EtherNet/IP™, DeviceNet, Modbus® TCP/IP, PROFINET, PROFIBUS-DP				
	DriveWizard® Industrial				
	DriveWizard® Mobile				
Software Support Tools	Programming Simulator				
	Energy Savings Predictor				
	Harmonics Estimator				

^{*} See manual for specific drive ratings

Modbus® is a registered trademark of Schneider Electric, licensed to the Modbus Organization, Inc.. EtherNet/IP™ is a trademark of ODVA, Inc.



To learn more about the FP605 and see how it can make your day-to-day life easier, please visit https://www.yaskawa.com/fp605.

OPTIONS

MOUNTING ADAPTORS

Input	Catalog Code FP65U	UL Type 1 Adaptors⁴	Internal Fuses (Bussman FWH Series)	External I Adap	
_ 0000*3			for Type 1 Adaptors *1,*2	UL Type 1	UL Type 12
	2011 2017	N/A	N/A	ZPSA-600- EH1-FR1	ZPSD-600- EH12-FR1
	2024 2031	N/A	N/A	ZPSA-600- EH1-FR2	ZPSD-600- EH12-FR2
hase	2046 2059	N/A	N/A	ZPSA-600- EH1-FR3	ZPSD-600- EH12-FR3
208 to 240 V, 3-Phase	2075 2088	N/A	N/A	ZPSA-600- EH1-FR4	ZPSD-600- EH12-FR4
)8 to 24	2114 2143	N/A	N/A	Included as	N/A
2	2169 2211	900-192-	N/A	standard Included as	N/A
	2273 2343	121-009 900-192-		standard Included as	
	2396 4005	121-010	N/A	standard	N/A
	4008 4011 4014	N/A	N/A	ZPSA-600- EH1-FR1	ZPSD-600- EH12-FR1
	4021 4027 4034	N/A	N/A	ZPSA-600- EH1-FR2	ZPSD-600- EH12-FR2
	4040 4052 4065	N/A	N/A	ZPSA-600- EH1-FR3	ZPSD-600- EH12-FR3
480 V, 3-Phase	4077 4096 4124	N/A	N/A	ZPSA-600- EH1-FR4	ZPSD-600- EH12-FR4
480	4156	N/A	N/A	Included as standard	N/A
	4180 4240 4302	900-192- 121-009	N/A	Included as standard	N/A
	4361 4414	UUX001700	UFU000047	Included as standard	N/A
	4477 4515	UUXO01701	UFU000048	Included as	N/A
	4590 4720	30,001,01	UFU000049	standard	IN/A

^{*1:} Type 1 Adapters for models 4361 and larger are input fuse ready. UL requires Bussman FWH series semiconductor fuses to be installed within the Type 1 Adapter on these models.

NETWORK COMMUNICATIONS

Part No.	Description
SI-EN3	EtherNet/IP
SI-EN3D	EtherNet/IP dual port
SI-EM3	Modbus/TCP
SI-EM3D	Modbus/TCP dual port
SI-EP3	PROFINET
SI-P3	PROFIBUS-DP
SI-N3	DeviceNet
SI-W3	LONWORKS
SI-B3	BACnet MSTP
SI-J3	APOGEE/METASYS
SI-S3	CANopen

EXPANSION I/O

Part No.	Description
AI-A3	Analog Input (provides 3 additional inputs)
DI-A3	Digital Input (provides 16 additional inputs)
AO-A3	Analog Monitor (provides 2 additional outputs)
DO-A3	Digital Output (provides 8 additional outputs)

KEYPADS

Part No.	Description
JVOP-KPLCA04MEB	Standard LCD Local/Remote Keypad
JVOP-KPLCC04MBB	LCD Keypad with Bluetooth

REMOTE MOUNT ADAPTORS

Description
Type 1 Keypad Panel Mount Kit A (brackets have tapped holes for use with screws)
Type 1 Keypad Panel Mount Kit B (brackets have untapped holes for use with panel studs)
Type 12 / 3R Keypad Panel Mount Kit
Type 1/12/3R/4X LCD Keypad Panel Mount Kit

KEYPAD CABLES

Description
Keypad Remote Cable - 1 m
Keypad Remote Cable - 3 m
USB Cable for PC to Drive Communication - 3 m

ANDROID MOBILE DEVICE INTERFACE CABLES

Part No.	Description
UWR01516-B	USB On-The-Go micro-B (Android) to mini-B (drive) - 3 m
UWR01516-C	USB On-The-Go type C (Android) to mini-B (drive)

^{*2:} Fuses sold individually. Quantity 3 required per drive.

^{*3:} Mounting adaptor options applicable to FP65UxxxxAFA and FP65UxxxxABA models

ENGINEERING & SUPPORT



ENGINEERING CAPABILITY

Yaskawa has the engineering capability to design and build UL508A control panels to meet any customer needs. Fan array control panels, redundant drive panels, and multi-pulse arrangements with a wide range of accessories and options can be quoted and delivered in minimal time. Let Yaskawa deliver per your specific needs.

TECHNICAL TRAINING

Both standard and customized courses are available with hands-on activities and demonstrations. Instruction is offered at Yaskawa locations as well as traveling road schools, and is supplemented by live web classes and e-Learning modules / videos to provide the right level of training to fit your needs. Trainers are degreed engineers with extensive industry

experience who train over 3,000 customers worldwide each year, with thousands more viewing learning modules online.



Traveling Road Show Van

YASKAWA SOLUTION CENTER

The Yaskawa Solution Center is a web portal for learning about all things Yaskawa. More specifically, it is designed to help customers get specific support for their product questions and needs.

We recognize that our customers may not want to get help only by phone. That's why we created the Yaskawa Solution Center, an online tool to readily find resources for things like:

- Step-by-step instructions, including video tutorials
- Help configuring a product for a new application
- Starting up a product for the first time
- Transitioning from an older legacy product to a current one

This information is delivered via technical documents and manuals, video, and authored content based on real case scenarios in real time.

The Solutions Center also includes a crowd-sourcing feature. By allowing all visitors to provide feedback on anything they find on the site, we can improve, correct and add content. Even Yaskawa sales associates continuously submit feedback to content based on what they see and learn in the field. The site is literally updated in real time!

All of this collaboration between Yaskawa associates, distributors, OEMs and end-users makes the Solution Center more and more valuable to our customers every day.



Crowd-Sourcing Feature Content is continuously added and updated in real time.

WORLDWIDE CUSTOMER SUPPORT

Yaskawa offers worldwide support with application assistance, start up, maintenance, troubleshooting and repair, as well as internet tools and telephone support. Sales and service offices are located around the world.



In the Americas, telephone assistance is available 24/7/365 at 1-800-YASKAWA (927-5292). Our phone support group is product certified to assist you with current and legacy drive requirements.

Yaskawa's Field Service personnel and local Authorized Service Providers can provide on-site start-up assistance, troubleshooting, and repair. Same day exchange units or fast turnaround repairs are available.



The Customer Relationship Management Institute has honored Yaskawa with the NorthFace Scoreboard Award nine years running for excellence in technical support.

VISIT HTTPS://SOLUTIONCENTER.YASKAWA.COM/

Bridging the gap between what you are trying to do and the technical information you need to accomplish it.

Videos

Easy-to-use and follow instructional videos.



User Manuals

Online access to instructions on how to install, operate and troubleshoot.

Technical Documents

Complete library of parts
and specs for our products





YASKAWA.COM



Yaskawa is the leading global manufacturer of low and medium voltage variable frequency drives, servo systems, machine controllers and industrial robots. Our standard products, as well as tailor-made solutions, are well known and have a high reputation for outstanding quality and reliability.

YASKAWA

Yaskawa America, Inc. | Drives & Motion Division

1-800-YASKAWA | Email: info@yaskawa.com | yaskawa.com Document No. BL.FP605.01 | 06/21/2022 | © 2022 Yaskawa America, Inc.